

PE-TL250DV 250W PE-TL300DV 300W

IP42 RoHS SELV (€















Features:

- 1.Standard DALI dimming interface.
- 2.DALI2 certificate, DALI member
- 3. No Flicker dimming, super compatible dimming power supply
- 4. Protection type: short circuit / overcurrent / overvoltage
- 5. Aluminum alloy shell, fast heat dissipation
- 6. Unique design, slow on and slow off function
- 7. Suitable for constant voltage LED strip light and other applications
- 8. Meet SELV safety extra low voltage standard
- 9. Syears warranty

Application:

- 1. LED Strip light
- 2. Villa intelligent lighting
- 3. It can be connected to Dali intelligent lighting system
- 4. Museum lighting

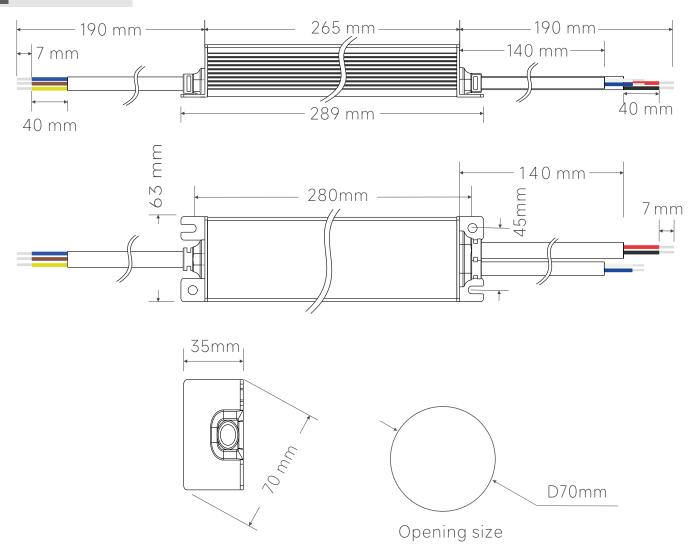
General description:

1. It adopts CPU control and designs a variety of control modes. The dimming is slow on and off. The raw materials used are first-line brands and imported chip ultra deep dimming design, It matches a variety of intelligent dimming systems and dimmers on the market. Aluminum alloy shell, rapid heat dissipation, makes the thermal balance of components more stable

Specification:

Model		PE-TL250DV24	PE-TL300DV12	
OUTPUT	Output Voltage	24Vdc	24Vdc	
	Output Current	10.42A Max	12.5A Max	
	Max Output Voltage	24.3Vdc ±0.25v	24.3Vdc ±0.25v	
	Output Power	250W Max	300W Max	
	Strobe Level	No Flicker		
	Dimming Range	0~100%,		
	PWM Dimming Frequency	>3600K(Mixed frequency)		
INPUT	Dimming Interface	DALI signal interface current <2ma		
	Input Voltage Range	200-250Vac 50/60Hz		
	Power Factor	0.6		
	Input Current	<2.79A		
	Efficiency(typ.)	92.6%	91%	
	Inrush Current(typ.)	Cold start13.8A/800us		
	Anti Surge	L-N: 2kV		
	Leakage Current	<0.5mA/230Vac		
ENVIRONMENT	Working Temperature	ta: 45°C tc: 85 °C		
	Working Humidity	20 ~ 95%RH, non-condensing		
	Storage Temp., Humidity	-40 ~ 80°C , 10~95%RH		
	Waterproof grade	IP42		
PROTECTION	Over Load Protection	Shut down the output when rated power>102%, auto recovers.		
	Short Circuit Protection	Shut down automatically if short circuit occurs, auto recovers.		
	Non-load Protection	output Constant Voltage.		
SAFETY	Withstand Voltage	I/P-O/P: 3750Vac		
	Isolation Resistance	I/P-O/P: 100MΩ/500VDC/25°C/70%RH		
	EMC Immunity	EN61000-4-2,3,4,5,6,8,11, EN61547		
	Strobe Test Standard	IEEE 1789		
OTHERS	Dimension	265(289)*63*35mm(L×W×H)		
	Packing	Вох		
	Weight(G.W.)	1060±10g		
EXPLAIN	the signal interface to a v 2. During the use of the po- power supply housing is:	ay attention to the input and output wiring, do not reverse it, and do not connect o a voltage of 220V, otherwise it will damage the power supply e power supply, when the load is close to full load, the temperature of the g is slightly higher. Because of the high heat dissipation efficiency of aluminum, ture can be ensured Increase service life		

Dimensions:




Product Label:



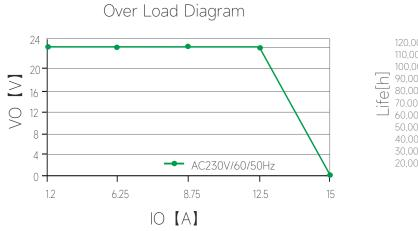
Wiring:

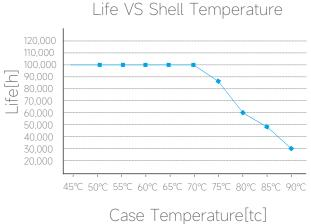
- 1.Input wire: wire gauge 3-core wire, 1m2, length 190MM, stripping 6-7mm (tin coating)
- 2.Output wire: wire gauge, 2-core wire, 1.5m2, length 190MM, stripping 6-7mm (tin coating)
- 3. Signal wire: wire gauge 2-core wire 0.75 square, 190MM length, 6-7mm stripping (tin coating)

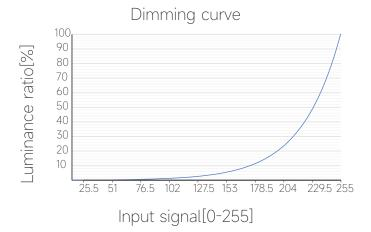
Connection:



Working Curve:







The use of guidance:

Note:

- 1. When using this power supply, please pay attention to distinguish between the input end and the output end. Please connect the wires correctly. There are positive and negative poles for the output. The power can only be turned on after checking;
- 2. Please connect the load at the DC output terminal, confirm it is correct, and then turn on the power supply;
- 3. The input voltage range of the product is AC200-250V, the output is within the specified voltage range, and the output power is within the specified use range,
- The ambient temperature for use is 20 to+45 °C, and the surface cannot be covered with heat insulation cotton and other articles that block the heat dissipation of the product,
- This product is guaranteed free of charge for five years in an environment that meets the product's use conditions.
- 4. The input end of dimming power supply shall not be connected with inductive variable frequency power supply for dimming, otherwise noise will be generated.


The abnormal conditions and the corresponding treatment methods:

- 1. The power supply does not light up after the electrical connection of the device is completed for the first time. Please cut off the AC input terminal and check:
- a) Whether the DC output terminal has poor contact;
- b) Whether the positive and negative electrodes of DC output end are connected reversely and whether the LED board is welded reversely;
- c) Whether the AC input terminal has poor contact; Test again after the above faults are eliminated.
- 2. After the device is electrically connected, the LED light is on, but the LED light flashes. Please cut off the AC input terminal and check the DC output terminal:
- a) Whether there is overload or light load;
- b) The design parameters of the power supply are inconsistent with the actual parameters (whether they are within the design output voltage range of the power supply).
- 3). In case of other questions or problems during the use of the product, please timely communicate with our company and feed back bad information,

Our company will actively assist your company in solving problems.

Installation requirements:

- 1. The installation environment temperature of the driver should not exceed the value of Ta at any time.
- 2. The surface temperature of the driver should be lower than 45 °C.
- 3. The driver should maintain a certain distance from the heating element (such as a lamp radiator).



Not covered by the warranty:

- 1. input and output connections are reversed, resulting in power damage
- 2. the power supply is damaged due to water ingress

Statement:

The pictures and specifications are for reference, subject to the real object. If the specifications change, further notice will be given.