



CNC H Beam Welding Lines

WH6012 Smart CNC H beam welding lines are high performance H beam production lines combined with different equipments and tool, which are manufactured by JINFENG WELDCUT who is the professional China manufacturer and supplier of WH6012 Smart CNC H beam welding lines with affordable price. The WH6012 Smart CNC H beam welding lines provide more safety and high efficiency for the H

beams or T beam production.

WH6012 CNC H beam welding lines

WH6012 Smart **CNC H beam welding lines** are high performance H beam production lines combined with different equipments and tool, which are manufactured by JINFENG WELDCUT who is the professional China manufacturer and supplier of WH6012 Smart **CNC H beam welding lines** with affordable price. The WH6012 Smart **CNC H beam welding lines** provide more safety and high efficiency for the H beams or T beam production.

JINFENG WELDCUT will provide have 2 years warranty for the WH6012 Smart CNC H beam welding lines. The main electric elements of the H beam productions are selected from the world famous brand that will bring more convenient for Users to find the parts in local without getting from long distance from China. The WH6012 Smart CNC H beam welding lines are the most advanced and high automation production lines to increase the productivity for End-users from different industries.

Specifications

Model	WH6012	WH6012	
Control way	CNC controlled	CNC controlled	
H-beam web height	220-1200mm	220-1200mm	
Web thickness	6-40mm	6-40mm	
H-beam flange width	1400-800mm	1400-800mm	
Flange thickness	6-60mm(Q235);	6-60mm(Q345)	
	6-40mm (Q345)		



5000-15000mm		
Tack welding by CO2/MAG		
Full welding by SAW		
Horizontal,		
tack-weld on 4 welding seams same time		
Horizontal and tilting at 45°		
Support data collection for MES		

Equipment lists

No.	Name		Remarks
1	WHZ6015 H-beam Horizontal assembly machine	1set	
2	WMH36 H-Beam Automatic SAW welding machine	1set	4 arms
	WMH36 H-Beam Automatic SAW welding machine	2set	2 arms
2.1	WHJ12 CNC welding positioner		
3	WJZ6015 H-beam Horizontal straightening machine		
4	WFZ6012 H-Beam flipper		
5	WHG6012 Roller table	6set	
6	WYG12Beam moving cart	2set	
7	Intelligent data collection management system	1set	

Feature And Application

 The WH6012 Smart CNC H beam welding lines are high automation production lines to produce the welded I beam and H beam with lesser workers and lesser cranes.
Only 3 workers can run the whole CNC H beam welding lines.

3. The line can be fully integration with the MES system and complete the real-time communication between the upper computer and the control system, complete the data collection of the equipment, upload all collected data to the factory MES system (or the upper centralized control system), and ensure the timeliness and effectiveness of information transmission.

4. The design and protection must meet the requirements of relevant national standards and environmental protection; Equipment safety and protective devices must meet relevant industrial standards;.

5. This WH6012 Smart **CNC H beam welding lines** are widely used in steel construction and steel structures, offshore, onshore, for welding H-beam for making building, workshops, factories, or bridges etc.




6. The flexible design of the welding equipments allow to support any brands of the welding power sources.

6. CE, ECA certificated are available.

7. This line provide the production from light duty beam to very heavy duty beam with big thickness without changing any tools or equipments.

8. From the assembling to the straightening the whole processing no need any cranes, which reduce greatly the risk of using cranes.









Structure view





List of the equipments modules used in WH6012 Smart **CNC H beam welding lines** 1-Assembling area, includes:

One set of input roller table equipped with flange tilter and web lifter to fit the 2 flanges and 1 web in H- shape position and clamping them in H shape.

One Horizontal H beam assembling machines - for CO2/MAG spot welding to assembly web and flanges in H-shape.



The two flange plates and one web plate to be assembled and formed are hoisted by crane onto the input roller table.

Then as per automatic program, The equipment will lift the web plate, flipping up the two

flange plates and clamp the web plate to initially forming an H shape, and then they are Ningbo JinFeng Welding and Cutting Machinery Manufacture Co., Ltd

Address:No.337, 7th Xingci Road, Hangzhou Bay New Area, Ningbo, P.r.china Tel:+86-574-63487698 Phone:+86-13456194991 E-mail:exp

Fax:+86-574-63487678 E-mail:export@jinfeng-weldcut.com



transported to the main machine together. Then, the device installed on the machine to align end of the web and flanges, web pressing device, H-beam clamping device, automatic control system and Four sets of welding torches and other components coordinate to work together to quickly complete the assembly of H-beam by spot welding.



Device to lift the web and flip up the flanges





Spot welding on 4 seams at same time

Only one person is required to input or call for the specifications and parameters of the H-beam on the automatic control system and press the start button to start the machine, after the loading of the flange plate and web plate is completed. Therefore, there is less using of crane and high safety performance;

Under the machine is working in normal conditions, after the materials are hoisted on the input roller table, there is no need for manual intervention in the midway of assembling Ningbo JinFeng Welding and Cutting Machinery Manufacture Co., Ltd Address:No.337, 7th Xingci Road, Hangzhou Bay New Area, Ningbo, P.r.china Tel:+86-574-63487698 Fax:+86-574-63487678 Phone:+86-13456194991 E-mail:export@jinfeng-weldcut.com



(such as manual positioning, auxiliary leveling of traveling crane, knock correction, lifting, overturning, folding, etc.), so the degree of automation is very high;

Because each key positioning of the H-beam is controlled by the servo motor and detected by the sensor, the accuracy deviation caused by human embarrassment is avoided.

At the same time, all the welding spots of the four welding seam are automatically controlled by the machine, and the uniformity of the welding spot size and spacing is better than that of manual spot welding.



Horizontal H beam assembling machine





2-Welding area

includes:

WHM36 H-Beam Automatic SAW welding machine that is equipped with 4 submerged arc welding heads (supports Single arc welding or tandem arc welding technology).



The equipment consists of two parts: the gantry welding main machine and the multi-position Welding positioner. According to the welding characteristics of H-beam and the process characteristics of tandem arc submerged arc welding, we design two welding modes for this equipment, which is the most special design: "double-arm in flat fillet welding" or "single-arm in fillet welding in the downhand ". The purpose of this design is that the machine can automatically selects the optimal welding mode to realize rapid welding on H-beam, according to the different thickness of webs of H beam. And the multi-position welding table is working with the need of the welding technology /mode to flip the H-beam in different needed angle, thus to achieve the best penetration and welding seam performance. On additional to the multi-position welding table there are 180 degrees beam flipper is working between welding table and roller table, this flipper will help to realize the automatic infeeding of H-beam, and outfeed and the automatic flipping for the welding on different welding seam number.





Welding in horizontal position= flat fillet welding


OR:

WHM36 H-Beam Automatic SAW welding machine that is equipped with 2 submerged arc welding heads (supports Single arc welding or tandem arc welding technology).





WHM36 H-Beam Automatic SAW welding machine





Welding in tilting position= fillet welding in downhand

To work with each SAW welding machine, there are 2sets of CNC welding positioners for each machine to turn the H beam at horizontal or 55 degrees to ensure to have good welding quality.



CNC welding positioner





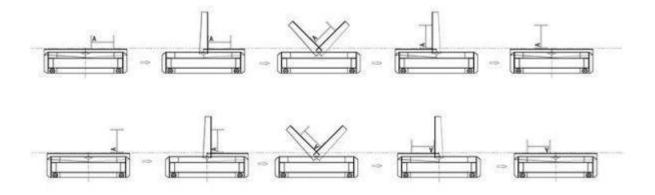
In the welding area, there are beam flippers to overturn the beam at 90 degrees or 180 degrees for different purposes of welding.





Beam flipper to overturn H beam

The working flow chart of beam flippers:



3-Straightening area, includes:

One set of Beam flipper to overturn the H beam from "H" position to "I" position for the straightening on the flange of beam by straightening machine next.



One H beam flange straightening machines - for straightening the flanges of H beam. One H beam has 2 flanges. Both flanges need straightening. But the machine one time can straighten on one flange. So after complete the straightening of 1 flange, then the beam flipper will overturn the beam at 180 degree to make the flange that need straightening on bottom side.



CNC horizontal straightening machine

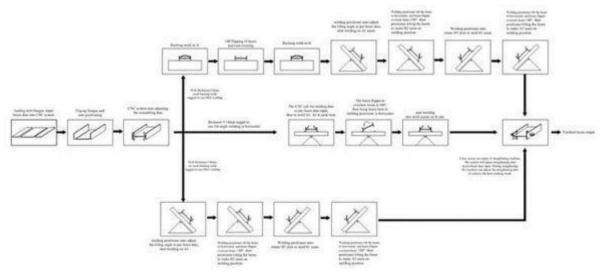




How to produce a welded H beam/ I beam from steel plate?

Following is the production flow chart for the production from plates till H beam and final inspection.

Production flow chart



H-beam welding lines installed in Users' factory